NEW WAYS OF WEAVING DURING A PANDEMIC

Adapting to the dynamic flow of an evaluand

NATASHA MOLOCZIJ Senior Consultant Allen + Clarke

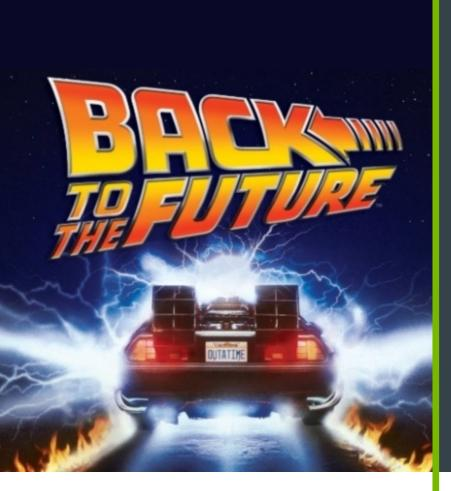


AGENDA

- 1. Pandemic Melbourne context
- 2. Evaluands Program
- 3. Program implementation and evaluation
- 4. Key learnings







JANUARY 2020







ALLEN + CLARKE CONSULTING





RESPONDING TO AN EMERGENCY



Just In Watch Live Coronavirus Politics World Business Analysis Sport Science Health Arts

Coronavirus cases in Victoria rise, as panic buying hits Melbourne soup kitchens

Posted Tue 17 Mar 2020 at 9:05am, updated Mon 6 Apr 2020 at 5:04pm

WINEWS

Victorian Chief Health Officer pushes for tougher coronavirus shutdown as state records first COVID-19 deaths

Posted Thu 26 Mar 2020 at 8:22am, updated Fri 27 Mar 2020 at 12:03am

COVID-19 Chief Health Officer update

Daily.

Updates from Victoria's Chief Health Officer on COVID-19.

BY RESTRICTING MOVEMENT (EXTENT)

- Lockdowns or shutdowns
- Stay at home orders
- Social distancing
- Working from home
- Remote learning
- Ring of steel
- Curfews
- Boarder closures





LENGTH OF RESTRICTIONS

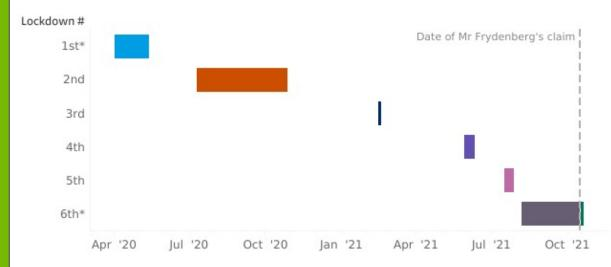
Josh Frydenberg says Melbourne is the world's most locked down city. Is that correct?

RMIT ABC Fact Check

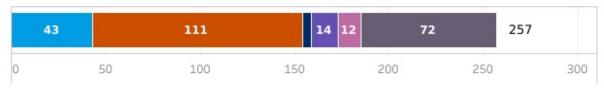
FACT CHECK

Posted Mon 25 Oct 2021 at 8:08am

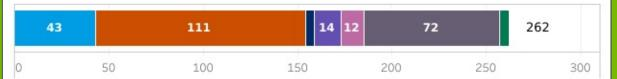
Date and duration of Melbourne's lockdowns



Total days to the date of Mr Frydenberg's claim



Total days to the end of Melbourne's 6th lockdown







BAU

Business as usual operations





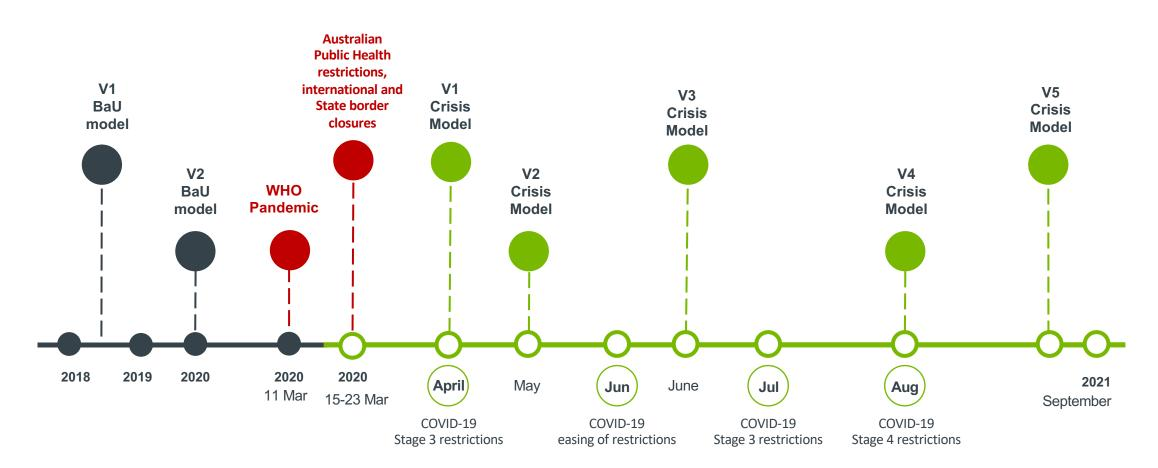
ADAPTION AND INNOVATION IN RESPONSE TO REMOTE OPERATIONS







FREQUENCY OF ADAPTION



ALLEN+CLARKE CONSULTING

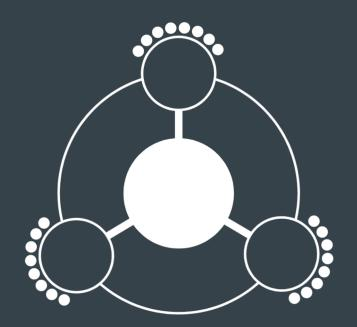
DEVELOPMENTAL EVALUATION

Purpose

- Situations of high complexity
- Changing environments and uncertainty
- Initiatives continuous development and adaptation
- Early stage of innovation

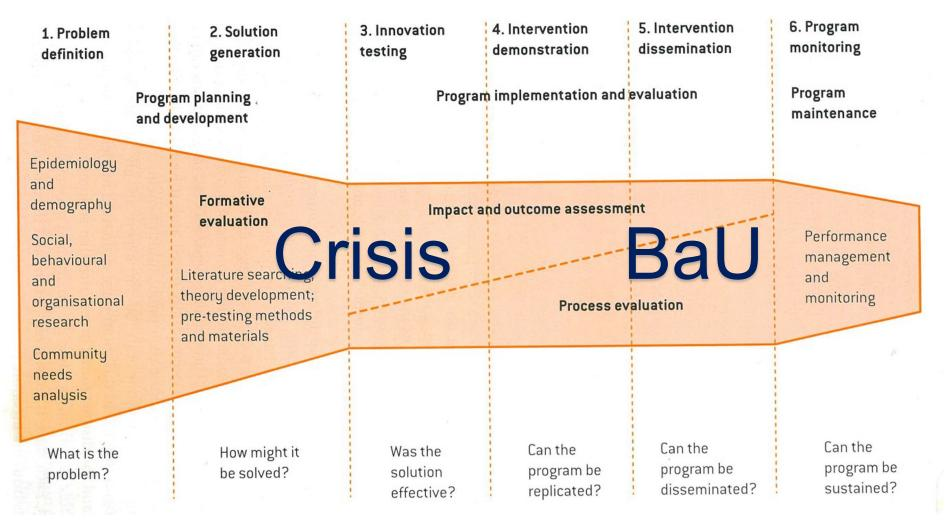
Analytical approach:

- Systems thinking
- Adaptive learning
- Critical and creative thinking



Responsive to context

PROGRAM MATURITY AND EVALUATION





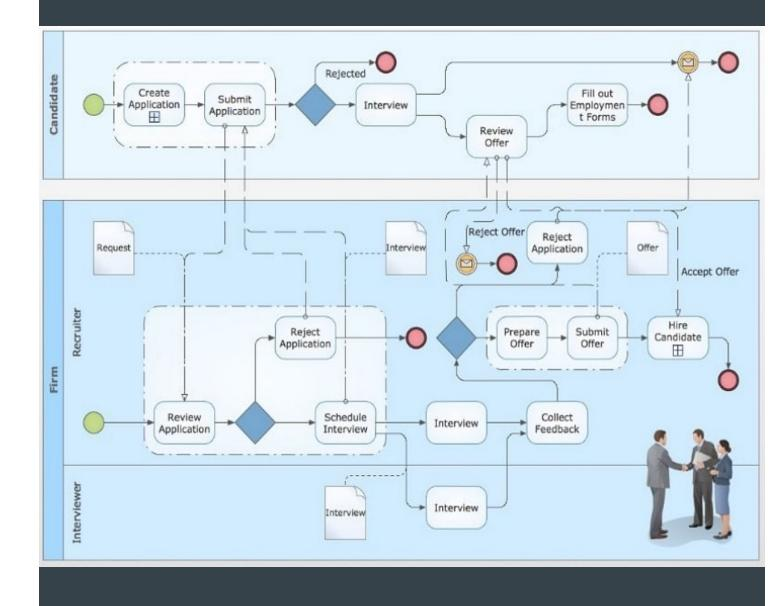
Bauman & Nutbeam (2014)

1. Develop data collection strategies – methods, timing & frequency



2. Process map crisis model

What is implemented?and keep re-checking





- 3. Analysis
- What version of the program is the end-user referring to?
- What process did end-user experience?
- What is happening here? (program + wider context)

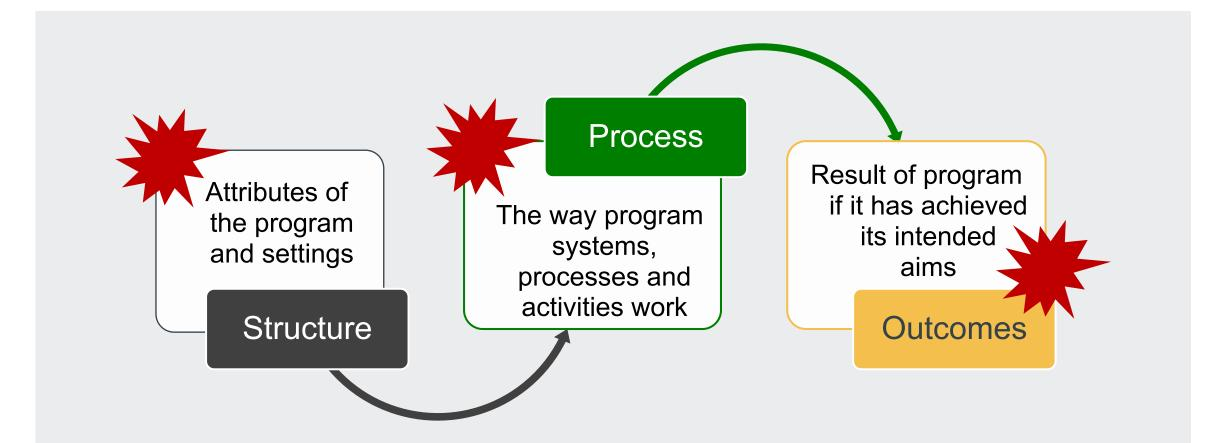


Sense-making

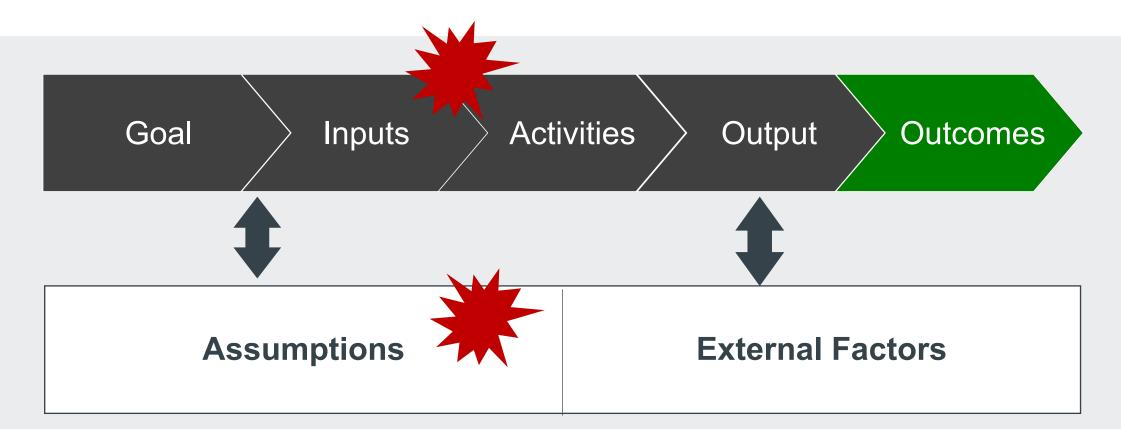
- Why did the program processes change?
- What where the process and what happened behind the scenes?



4. Analysis – revisiting implementation changes along with...



5. Analysis – revisiting program logic



ADAPTING

- Assumptions
- Approach
- Thinking





+61 447 734 185 office@allenandclarke.com.au www.allenandclarke.com.au

